BUDGETING

Foundations and Planning

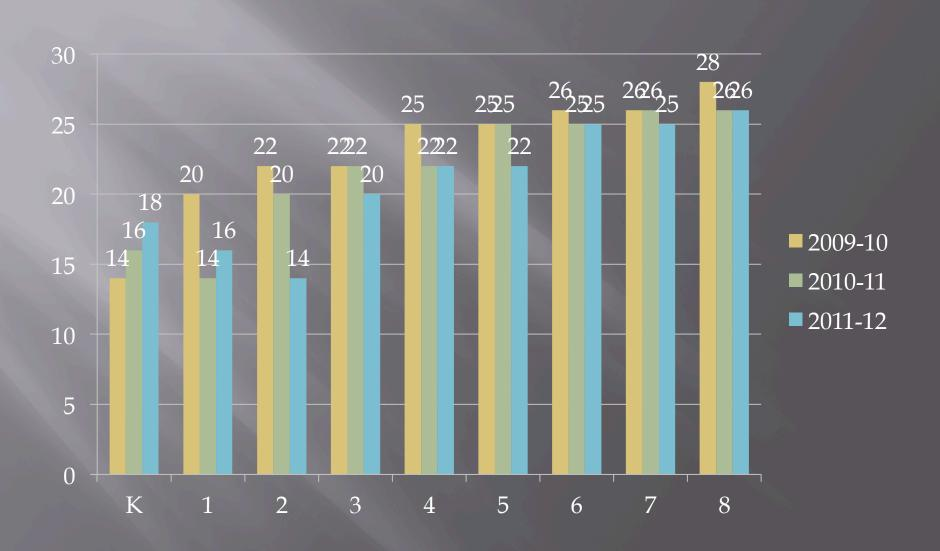
Proverbs 21:5

The thoughts of the diligent tend only to plenty, but the thoughts of everyone who is hasty only to poverty.

Budget Assumptions

- Enrollment Projection
- Tuition Increase
- Registration and Fees Increase
- Cost Per Teacher Increase
- Wages Increase for Local Funded Employees

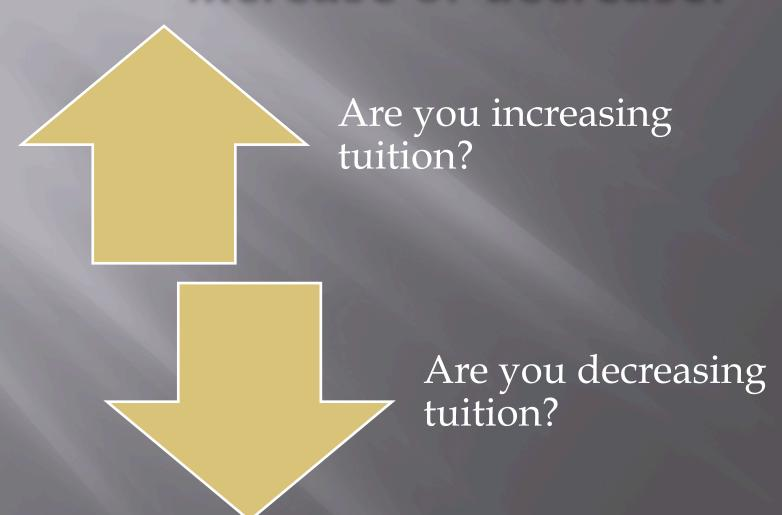
Enrollment Trends



Enrollment Projection

Grade	2010-11	2011-12	2012-13
K	14	16	?
1	20	14	?
2	22	20	?
3	22	22	?
4	25	22	?
5	25	25	?
6	26	25	?
7	26	26	?
8	28	26	?

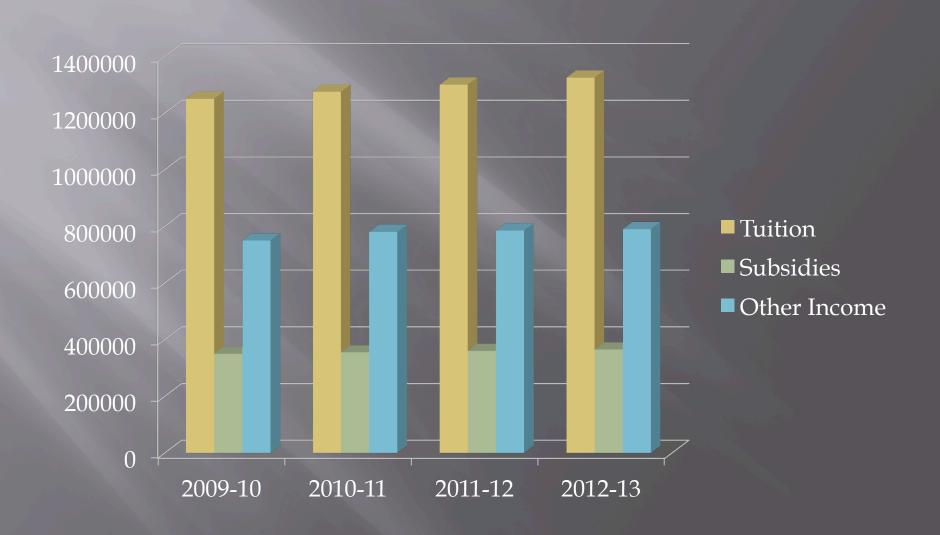
What are the factors for tuition increase or decrease?



Salaries

- What percentage of your REVENUE is consumed by SALARIES?
- 60%,70%,80% or 90%
- What's the ideal percentage?

Revenue Trends and Projection



Projected Expenses

