2017-2018 Senior Survey

No. of responses = 291



Overall indicators

Global Index

Seek Knowledge:

How much has your experience with Andrews University prepared you to...

Affirm Faith

How much has your experience with Andrews University prepared you to...

Change the World

How much has your experience with Andrews University prepared you to...

Program

How much do you agree with the following statements about your major program?

General:

How much do you agree with the following statements about your major in general?

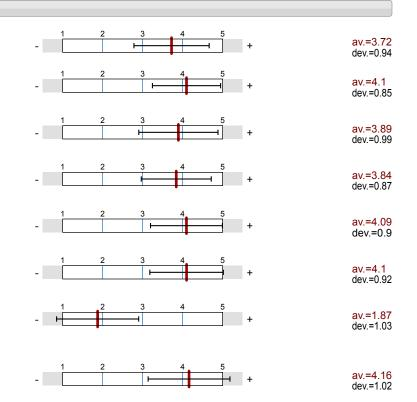
I ibrary

How often have you used the following James White Library services and resources withing the last year?

Spiritual Commitment:

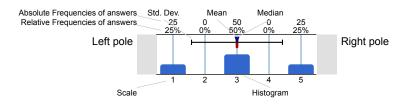
How committed are you to the following?

1=Have not made, 2=Am not keeping, 3=Keep when convenient, 4=Make considerable effort to keep, 5=Willing to keep even at considerable personal sacrifice



Legend

Question text



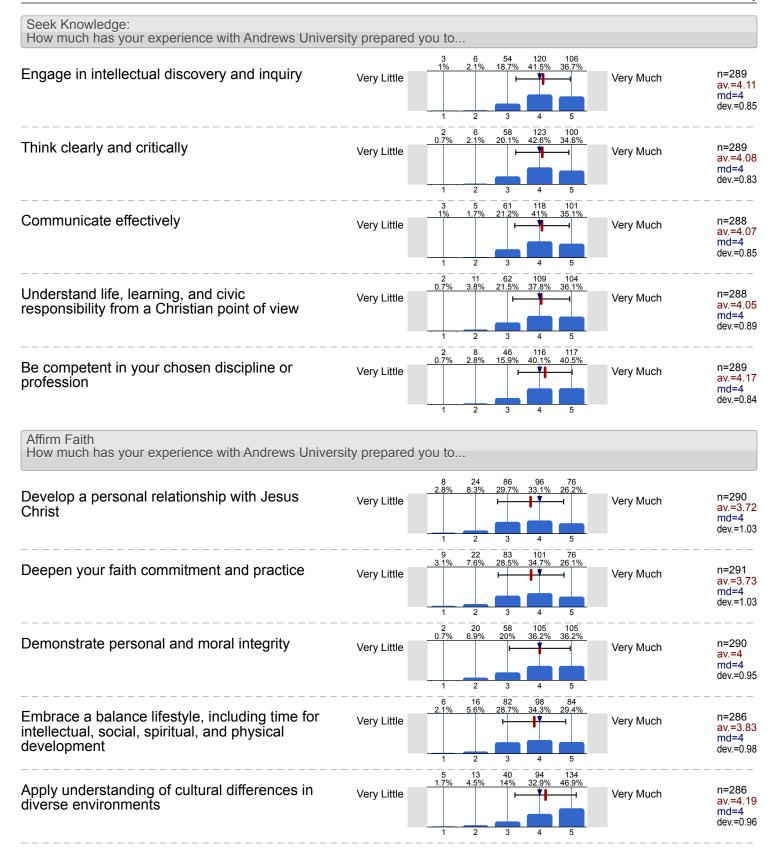
n=No. of responses av.=Mean md=Median dev.=Std. Dev. ab.=Abstention

n=289

Location

Where/how have you taken the majority of your Andrews University degree?

On the campus of Andrews University	97.6%
Through Andrews University interactive online courses	0%
Through Andrews University self-paced courses (online or paper)	0.3%
On the campus of another university or college affiliated with Andrews University.	2.1%

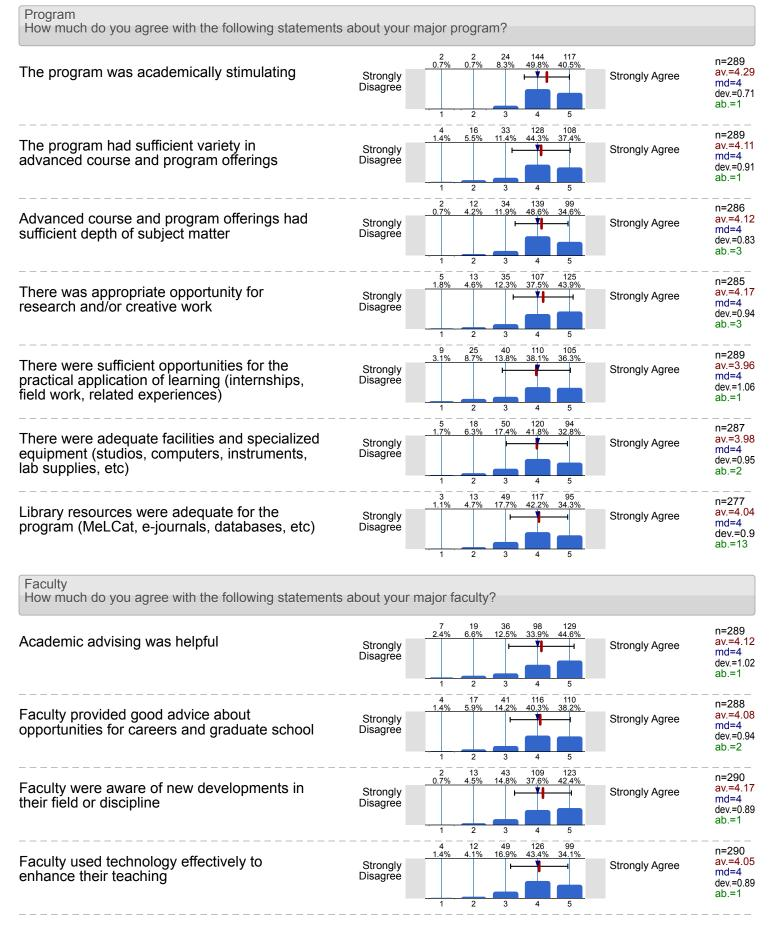


Which of the following activities have you participated in while studying with Andrews University that have allowed you to interact directly with people of other cultures?

Adventist Colleges Abroad		11%	n=291
Student Missionary)	6.9%	
Task Force Worker []		1.4%	
Short term mission trips		14.1%	
International study tours		23.4%	
Local Andrews' sponsored activities (clubs, ministries, music groups, sports, etc)		74.2%	
Class projects, assignments or internships related to my major		75.3%	
Did not participate in any specific cross-cultural activities		5.8%	
Other)	7.2%	
Change the World How much has your experience with Andrews University prepared	you to		
Engage in creative problem-solving and Very Little innovation	1 7 82 125 76 0.3% 2.4% 28.2% 43% 26.1%	Very Much	n=291 av.=3.92 md=4 dev.=0.82
Engage in generous service to meet human Very Little needs	1 2 3 4 5 3 11 84 116 77 1% 3.8% 28.9% 39.9% 26.5%	Very Much	n=291 av.=3.87 md=4 dev.=0.88
Apply collaborative leadership to foster growth and promote change	1 12 73 135 68 0.3% 4.2% 25.3% 46.7% 23.5%	Very Much	n=289 av.=3.89 md=4 dev.=0.82
Engage in activities consistent with the worldwide mission of the Seventh-day Adventist church	6 25 88 108 63 2.1% 8.6% 30.3% 37.2% 21.7%	Very Much	n=290 av.=3.68 md=4 dev.=0.98
What types of service activities have you participated in while	studying with Andrews Unive	ersity?	
Service at church (deacon/deaconess, Sabbath School teacher/helper, etc)		54%	n=291
Service to fellow students (unpaid tutoring or support, hosting a prospective student, group		55%	
Service to the local community (nursing home visits, after school programs, Passion Play, Harbor of Hope, community clean-up, etc)		68.4%	
Service to the world/broader community (disaster relief, mission, trips, task force, etc)		26.8%	
Did not participate in any service activities		10.3%	
How often have you participated in service activities while student that best describes your level of participation)	dying with Andrews University	y? (Choose the a	answer
Weekly or almost weekly		27.4%	n=274
Monthly		20.8%	
Several times each year		21.5%	
Yearly		8%	
A few times overall		22.3%	
_			

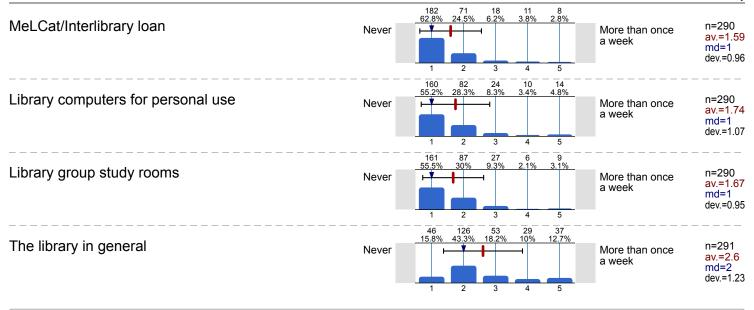
What types of leadership activities have you participated in	n while studying with	Andrews University?	
Participated in the leadership program on campus		20.6%	n=291
Held an office on campus (club officer, dorm officer, captain/co-captain of sports team, student chaplain, etc)		50.2%	
Held an office at church (Sabbath School teacher, deacon, etc)		21.6%	
Had a leadership role in other campus activities (campus programs or worships, Passion Play, music group, student representative on a committee, etc)		31.3%	
Had a leadership role in the local community or community outreach		18.2%	
Had a leadership role in the broader community (task force, student missionary, summer		16.2%	
Did not participate in any leadership activities		23%	
How often have you participated in leadership activities what answer that best describes your level of participation)	hile studying with And		ose the
All or most of the tin	ne	17.3%	n=25
Weekly or almost week	dy	18.8%	
Month	nly (14.5%	
Several times each ye	ar 🗍	10.2%	
Year	rly	13.3%	
Once or twice over	all	25.9%	
What is your major?			
Agriculture (all emphasis), BS or E	вт	0.3%	n=288
Animal Science (all emphasis), E	BS [0.7%	
Architecture, Architectural Studies, BSA, E	BS	5.9%	
Art (all emphasis), E	BAŢ	0.3%	
Aviation/Aviation Technology (all emphasis), E	ВТ 🗍	4.5%	
Behavioral Neuroscience (Biology or Psychology degrees), E	as [0.3%	
Behavioral Sciences (all emphasis), E	3S [1%	
Biochemistry, E	BS [3.8%	
Biology (Neuroscience, Behavioral/Math Emphases), E	3S [0.7%	
Biology (all other emphases), E	BS	5.9%	
Biophysics, E	as [0.3%	
Biotechnology (all emphasis), E	as [0.3%	
Business Administration, B	38 ()	1.7%	
Business Administration: Accounting, BE	ВА []	1.4%	
Business Administration: Finance, BE	BA 🎚	0.7%	
Business Administration: Information Systems, BE	BA 🎚	0.7%	
Business Administration: International Business, BE	BA 🎚	0.7%	
Business Administration: Management, BE	BA 🗍	4.5%	
Business Administration: Marketing, BE	ВА	2.4%	
Chemistry F	88 T	0.7%	

Communication (all emphasis), BA	0.3%
Computer Science, BS	2.4%
Computing (all emphasis), BS	0.3%
Design (Graphic or Web Design), BFA	0.3%
Documentary Film, BFA <u></u>	0.7%
Education, Elementary (all emphasis), BSELED	2.4%
Engineering (all emphases), BS	6.6%
English (literature or writing), BA [0.7%
Exercise Science, BS [1%
Family Studies, BS	0.3%
French Studies, BA	0.7%
General Studies, BS or BA	0.3%
Health Science for Physical Therapy, BHS [1%
History, BA [1%
Horticulture (all emphases), BS or BT	0.7%
International Business and Language, BA/BBA	0.3%
Journalism and Communication Media, BA	1%
Liberal Arts (all emphases), BA or BS [1.4%
Mathematics, BS <u></u>	0.7%
Mathematics Education, BS [0.7%
Medical Laboratory Science, BSMLS []	2.4%
Music, BS or BA ()	1.7%
Music Education, BMus	0.3%
Music Performance, BMus	0.7%
Nursing, BSN	3.5%
Nutrition & Dietetics, BS [1%
Nutrition Science, BS	0.3%
Photography, BFA	0.3%
Physical Therapy (Health Sci. for Physical Therapy), BHS	3.8%
Physics, BS <u></u>	0.7%
Political Science, BA or BS [1%
Psychology (Beh. Neuroscience), BS (1.7%
Psychology (all other emphases)	5.2%
Religion, BA	2.8%
Social Work, BSW []	1.4%
Spanish Studies, BA ()	1.7%
Speech Language Pathology & Audiology, BS	4.5%
Theology, BA	3.1%
Wellness, BHS	3.1%





n=288



Spiritual Commitment:

Please answer the following questions about religion and spirituality

What is your religious affiliation?

Seventh-day Adventist

Other Christian religion

Non-Christian religion

10.7%

Not a member of any denomination or religion


Choose not to disclose

3.8%

Spiritual Commitment:

How committed are you to the following?

1=Have not made, 2=Am not keeping, 3=Keep when convenient, 4=Make considerable effort to keep, 5=Willing to keep even at considerable personal sacrifice





Demographics

What was the major source of your high school (secondary mark the one you feel influenced you most)) education? (If you attended t	wo types equally,	please
Seventh-day Adventist academy		51.4%	n=288
Other private academy/high school		4.9%	
Public high school		34.7%	
Home school		6.3%	
Other	0	2.8%	
What age group are you in?			
21 or less		33.6%	n=271
22-23		44.3%	
24-25		10.3%	
26-30		7%	
31-40		3.3%	
41-50		1.1%	
51-60	Ī	0.4%	
61 or above		0%	
What language are you most fluent in?		75.9%	n=286
Another language		10.5%	
Equally fluent in English and another language		13.6%	
What is your citizenship?			
United States		77.5%	n=284
Canada		3.2%	
Other		19.4%	
Please indicate the racial or ethnic group you most closely in	identify with.		
American Indian or Alaskan Native		0%	n=288
Asian		19.4%	
Black or African American		21.9%	
Caucasian/White		30.2%	
Hispanic		14.6%	
Native Hawaiian or other Pacific Islander		1%	
Two or more races/ethnic groups		8.3%	
Choose not to disclose		4.5%	

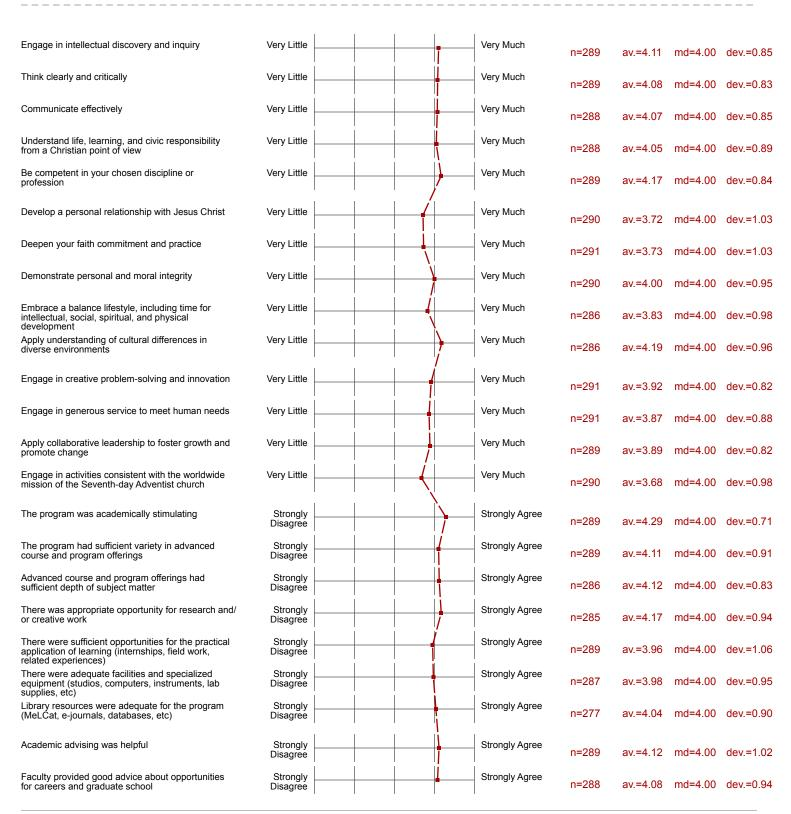
2017-2018 Senior Survey

What is your gender?			
Male		43.6% n=2	275
Female		54.5%	
Choose not to disclose	0	1.8%	
What are your future plans?			
Do you intend to seek employment within a Seventh-day Acschool, etc) in the five years after graduation from Andrews,	lventist institution (conference, , or after completing graduate s	church, hospital, school?	
Definitely yes		12.4% n=2	291
Probably yes		18.2%	
Undecided		29.6%	
Probably no		25.4%	
Definitely no		14.4%	
How likely are you to pursue further studies?			
Definitely		56.9% n=2	276
Likely		25%	
Uncertain		12.3%	
Unlikely		4.3%	
Definitely not	Ö	1.4%	

Profile

Compilation: 2017-2018 Senior Survey

Values used in the profile line: Mean



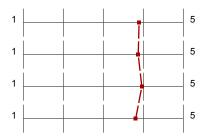
		1 1	1	I				
Faculty were aware of new developments in their field or discipline	Strongly Disagree		Ī	Strongly Agree	n=290	av.=4.17	md=4.00	dev.=0.89
Faculty used technology effectively to enhance their teaching	Strongly Disagree		/	Strongly Agree	n=290	av.=4.05	md=4.00	dev.=0.89
Faculty used effective teaching methods that helped me learn	Strongly Disagree		1	Strongly Agree	n=289	av.=4.08	md=4.00	dev.=0.85
Faculty members showed genuine interest in each student	Strongly Disagree		 }	Strongly Agree	n=290	av.=4.31	md=4.00	dev.=0.85
Faculty taught me how Christian faith and ethics relate to my field	Strongly Disagree		 	Strongly Agree	n=288	av.=4.17	md=4.00	dev.=0.85
Upon graduation, I believe that I will be well prepared for a job or further study in my field	Strongly Disagree		 	Strongly Agree	n=288	av.=4.17	md=4.00	dev.=0.86
I would recommend this program to a friend	Strongly Disagree			Strongly Agree	n=284	av.=4.02	md=4.00	dev.=0.98
Library catalog inside the library	Never			More than once a week	n=290	av.=1.83	md=2.00	dev.=1.04
Library catalog from outside the library	Never	 		More than once a week	n=290	av.=2.00	md=2.00	dev.=1.05
Information help desk <u>inside</u> the library	Never			More than once a week	n=290	av.=1.74	md=1.00	dev.=0.96
Information help desk from outside the library	Never			More than once a week	n=291	av.=1.46	md=1.00	dev.=0.82
Databases <u>inside</u> the library	Never			More than once a week	n=291	av.=1.89	md=2.00	dev.=1.05
Databases from <u>outside</u> the library	Never	 		More than once a week	n=290	av.=2.20	md=2.00	dev.=1.13
MeLCat/Interlibrary loan	Never			More than once a week	n=290	av.=1.59	md=1.00	dev.=0.96
Library computers for personal use	Never			More than once a week	n=290	av.=1.74	md=1.00	dev.=1.07
Library group study rooms	Never			More than once a week	n=290	av.=1.67	md=1.00	dev.=0.95
The library in general	Never			More than once a week	n=291	av.=2.60	md=2.00	dev.=1.23
To know God	1		1	5	n=289	av.=4.35	md=5.00	dev.=0.90
To accept Jesus Christ as your only Savior	1		<u> </u>	5	n=289	av.=4.41	md=5.00	dev.=0.93
To submit to God's will for your life	1			5	n=288	av.=4.33	md=5.00	dev.=0.93
To use the Bible as God's revealed word, authoritative for truth and guidance	1		1	5	n=291	av.=4.26	md=5.00	dev.=0.96
To reflect and apply Christian values in your career to glorify God	1		 	5	n=291	av.=4.38	md=5.00	dev.=0.88
To tell others of the Christian message as found in Scripture	1		/	5	n=288	av.=4.08	md=4.00	dev.=0.99
To live by biblical principles of sexual morality (sex only within marriage)	1		İ	5	n=290	av.=4.07	md=4.00	dev.=1.17
To belong to a church	1		1	5	n=291	av.=4.13	md=4.00	dev.=1.07
To observe the seventh-day Sabbath	1		1	5	n=291	av.=4.26	md=5.00	dev.=1.04
To live a lifestyle that promotes physical health	1		}	5	n=291	av.=4.36	md=5.00	dev.=0.85
To pray daily	1		1	5	n=291	av.=4.20	md=5.00	dev.=1.04
		ı I I	1	1				

To read the Bible or devotional literature daily

To participate actively in the life and work of a local church

To give systematic tithes and offerings

To support world evangelism through personal participation or financial contribution



n=291	av.=3.89	md=4.00	dev.=1.13
n=290	av.=3.87	md=4.00	dev.=1.16
n=291	av.=3.96	md=4.00	dev.=1.12
n=289	av.=3.81	md=4.00	dev.=1.17