
# Alumni Survey 2018 No. of responses = 319



## Overall indicators av.=3.52 Global Index dev.=0.98 av.=4.2 **Andrews Experience** dev.=0.84 To what extent do you agree with the following statements (for your most recent Andrews degree): As a result of my Andrews experience, . . . **Current Experience** av.=4.08 dev.=0.98 Please rate the following statements about your current practice. Alumni Connections, part 1 av.=1.32 dev.=0.34 Please answer the following questions to help us to understand your current involvement with Andrews University. Alumni Connections, part 2 av.=3.5 dev.=1.25 The Alumni Office would like your input on the value of the following items for keeping connected. Legend Absolute Frequencies of answers Std. Dev. Mean Median Relative Frequencies of answers



n=No. of responses av.=Mean md=Median dev.=Std. Dev. ab.=Abstention

# **Employment and Education**

What is the highest and most recent degree you received from Andrews University?

Associate's T	0.3%	n=316
Bachelor's	48.1%	
Master's	39.6%	
Specialist ()	1.9%	
Doctoral	9.8%	
Certificate or License	0.3%	

Please use the pull down list to identify your associate's program.

The results will not be displayed due to low response rate.

Please use the pull down list to identify your bachelor's program.

n=149

Accounting	0	2%
Animal Science	Ī	0.7%
Art	Ŏ	1.3%
Aviation, Flight	Ŏ	1.3%
Aviation, Maintenance	I	0.7%
Behavioral Neuroscience (Biology or Psychology degrees)	<u> </u>	1.3%
Behavioral Sciences		16.1%
Biochemistry	I	0.7%
Biology		10.7%
Business Administration		1.3%
Business Education	0	3.4%
Communication		1.3%
Computer Science	I	0.7%
Computing		4.7%
Documentary Film	I	0.7%
Education, Elementary		6%
Engineering		1.3%
English		6.7%
Family and Consumer Sciences	0	2%
Family Studies	I	0.7%
Fine Arts	0	2%
General Studies	I	0.7%
History		1.3%
Individualized Major, Elementary Education	I	0.7%
Mathematics	I	0.7%
Music	I	0.7%
Nursing	0	2%
Nutrition & Dietetics		1.3%
Photography		0.7%
Psychology		6.7%
Public Health	I	0.7%
Religion	0	2%
Social Studies	0	2.7%
Social Work	0	2.7%
Speech Language Pathology & Audiology	0	2.7%
Theology		6.7%
Visual Art Education	I	0.7%
Visual Communication		0.7%
Other		0.7%

Please use the pull down to identify your master's program.			
Architecture		4.8% n=12	5
Biology	0	2.4%	
Business Administration	0	3.2%	
Clinical Mental Health Counseling	<u> </u>	0.8%	
Communication	0	4%	
Community & International Development		4.8%	
Curriculum and Instruction	0	2.4%	
Education	0	3.2%	
Educational Leadership/Administration	0	2.4%	
Educational Psychology	0	4%	
English	0	2.4%	
General Business		0.8%	
International Development	0	2.4%	
Divinity		20.8%	
Mathematics and Science		0.8%	
Music (Performance)		0.8%	
Nutrition & Wellness	0	2.4%	
Pastoral Ministry	I	0.8%	
Religion		11.2%	
Religious Education	0	3.2%	
School Counseling	0	1.6%	
Social Work		16.8%	
Software Engineering		0.8%	
Special Education	I	0.8%	
Speech-Language Pathology	I	0.8%	
Teaching English as a Second Language	I	0.8%	
Other	I	0.8%	
Please use the pull down to identify your Doctoral program.			
Biblical Studies	0	2.8% n=36	1
Counseling Psychology	0	2.8%	
Educational Leadership	0	2.8%	
Educational Psychology	0	2.8%	
Leadership		22.2%	
Ministry		19.4%	
Physical Therapy (DPT)		22.2%	
Physical Therapy, (DScPT)	0	2.8%	
School Psychology		13.9%	
Theological Studies		5.6%	
Other	0	2.8%	

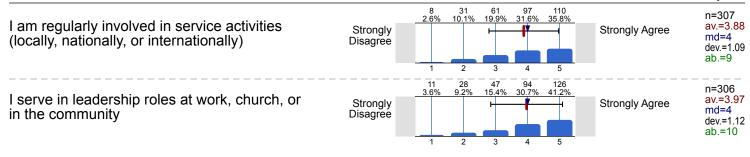
What year did you graduate with your most recent degree from Andrews University?  2009	Please use the pull down to identify your certificate or license.	The results will not be displayed due to low response rate.			
2010	What year did you graduate with your most re	ecent degree from Andrews Unive	rsity?		
2011		2009	0.3%	n=303	
2012   38.3%   2013   46.5%   2014   5%   5%   2016   1.3%   2016   2.6%   2017   2.3%   2016   2.6%   2017   2.3%   2016   2.6%   2017   2.3%   2016   2.6%   2017   2.3%   2016   2.6%   2017   2.3%   2016   2.6%   2017   2.3%   2016   2.6%   2017   2.3%   2016   2.6%   2017   2.3%   2016   2.6%   2017   2.3%   2016   2.6%   2017   2.3%   2016   2.6%   2.2%   2.2%   2.2%   2.2%   2.2%   2.2%   2.2%   2.2%   2.2%   2.2%   2.2%   2.2%   2.2%   2.2%   2.2%   2.2%   2.2%   2.2%   2.2%   2.2%   2.2%   2.2%   2.2%   2.2%   2.2%   2.2%   2.2%   2.2%   2.2%   2.2%   2.2%   2.2%   2.2%   2.2%   2.2%   2.2%   2.2%   2.2%   2.2%   2.2%   2.2%   2.2%   2.2%   2.2%   2.2%   2.2%   2.2%   2.2%   2.2%   2.2%   2.2%   2.2%   2.2%   2.2%   2.2%   2.2%   2.2%   2.2%   2.2%   2.2%   2.2%   2.2%   2.2%   2.2%   2.2%   2.2%   2.2%   2.2%   2.2%   2.2%   2.2%   2.2%   2.2%   2.2%   2.2%   2.2%   2.2%   2.2%   2.2%   2.2%   2.2%   2.2%   2.2%   2.2%   2.2%   2.2%   2.2%   2.2%   2.2%   2.2%   2.2%   2.2%   2.2%   2.2%   2.2%   2.2%   2.2%   2.2%   2.2%   2.2%   2.2%   2.2%   2.2%   2.2%   2.2%   2.2%   2.2%   2.2%   2.2%   2.2%   2.2%   2.2%   2.2%   2.2%   2.2%   2.2%   2.2%   2.2%   2.2%   2.2%   2.2%   2.2%   2.2%   2.2%   2.2%   2.2%   2.2%   2.2%   2.2%   2.2%   2.2%   2.2%   2.2%   2.2%   2.2%   2.2%   2.2%   2.2%   2.2%   2.2%   2.2%   2.2%   2.2%   2.2%   2.2%   2.2%   2.2%   2.2%   2.2%   2.2%   2.2%   2.2%   2.2%   2.2%   2.2%   2.2%   2.2%   2.2%   2.2%   2.2%   2.2%   2.2%   2.2%   2.2%   2.2%   2.2%   2.2%   2.2%   2.2%   2.2%   2.2%   2.2%   2.2%   2.2%   2.2%   2.2%   2.2%   2.2%   2.2%   2.2%   2.2%   2.2%   2.2%   2.2%   2.2%   2.2%   2.2%   2.2%   2.2%   2.2%   2.2%   2.2%   2.2%   2.2%   2.2%   2.2%   2.2%   2.2%   2.2%   2.2%   2.2%   2.2%   2.2%   2.2%   2.2%   2.2%   2.2%   2.2%   2.2%   2.2%   2.2%   2.2%   2.2%   2.2%   2.2%   2.2%   2.2%   2.2%   2.2%   2.2%   2.2%   2.2%   2.2%   2.2%   2.2%   2.2%   2.2%   2.2%   2.2%   2.2%   2.2%   2.2%   2.2%   2.2%   2.2%   2.2%   2.2%   2.2%   2.2%   2.2%   2.2%   2.		2010 🎚	1%		
2013		2011 ()	2.3%		
2014		2012	38.3%		
2016		2013	46.5%		
2016		2014	5%		
Where did you complete the majority (50% or more) of your Andrews' courses?  On the campus of Andrews University in Berrien Springs  At one (or more) of Andrews' off-campus locations in the United States   2.2%  At one (or more) of Andrews' infernational locations   34.9%  Online (via the internet)   2.5%  What was your employment/enrollment status one year after graduating from Andrews University?  Employed   60.1%   n=317  Errolled in further studies   12.3%  Employed and Errolled in further studies   12.3%  Employed and Errolled in further studies   10.4%  How related was your employment (one year after graduation) to your most recent Andrews University degree?  Urrelated   18.5%   n=243  Somewhat Related   18.9%   69.1%   69.1%  Very Related   17.2%   19.9%   69.1%  Very Related   17.2%   19.9%   69.9%  Please select any additional degrees earned since you graduated from Andrews University.  Bachelor's   2.8%   n=319  Master's   15.4%   59ecialist   4.7%		2015 🗓	1.3%		
Where did you complete the majority (50% or more) of your Andrews' courses?  On the campus of Andrews University in Berrien Springs 60.3% n=315  At one (or more) of Andrews' international costons 34.9%  Online (via the internet) 2.5%  What was your employment/enrollment status one year after graduating from Andrews University?  Employed 60.1% n=317  Employed 60.1% n=317  Employed 70.1%  Employed		2016 []	2.6%		
Where did you complete the majority (50% or more) of your Andrews' courses?  On the campus of Andrews' University in Berrien Springs		2017 🗍	2.3%		
On the campus of Andrews University in Berrien Springs 60.3% n=315  At one (or more) of Andrews' off-campus locations in the United States 2.2%  At one (or more) of Andrews' international locations 34.9% Online (via the internet) 2.5%  What was your employment/enrollment status one year after graduating from Andrews University?  Employed 66.1% n=317  Employed 66.1% n=317  Employed 66.1% not Employed nor Enrolled in further studies 12.3%  Employed and Enrolled in further studies 12.3%  Not Employed nor Enrolled in further studies 12.3% not Employed nor Enrolled in further studies 12.3%  Unrelated 18.5% n=243  Somewhat Related 18.9% dev=0.78  Very Related 18.9% dev=0.79  Very Related 17.2% n=64  av=2.44  Somewhat Related 17.2% n=64  av=2.44  Somewhat Related 17.2% not permit need 17.2% not permit need 17.2% not permit need 18.5% need 18.5% not permit need 18.5% need 18.		2018	0.3%		
At one (or more) of Andrews' off-campus locations in the United States   2.2%   At one (or more) of Andrews' off-campus locations   34.9%   Online (via the internet)   2.5%    What was your employment/enrollment status one year after graduating from Andrews University?  Employed   69.1%   n=317   Employed   69.1%   12.3%   Employed and Enrolled in further studies   12.3%   Employed and Enrolled in further studies   10.4%    How related was your employment (one year after graduation) to your most recent Andrews University degree?  Unrelated   18.5%   n=243   av=2.44   Somewhat Related   18.9%   dev=0.73   Very Related   21.9%   dev=0.73   Very Related   21.9%   dev=0.77   Very R	Where did you complete the majority (50% o	more) of your Andrews' courses?	,		
At one (or more) of Andrews' international locations Online (via the internet) 2.5%  What was your employment/enrollment status one year after graduating from Andrews University?  Employed 69.1% 69.1% Enrolled in further studies 12.3% Employed and Enrolled in further studies 12.3% Employed one Enrolled in further studies 12.3%  Employed one Enrolled in further studies 12.3%  Employed one Enrolled in further studies 12.3%  Employed one Enrolled in further studies 12.3%  Employed one Enrolled in further studies 12.3%  Employed one Enrolled in further studies 12.3%  Unrelated 13.5% 12.3%  Employed one Enrolled in further studies 12.3%  Unrelated 13.5% 12.3%  Employed one Enrolled in further studies 12.5%  In each of the Enrolled in further studies 12.5%  Employed one Enrolled in further studies in the Enrolled in further studies in Enrolled in further studies in Enrolled in further studies in Enrolled in Enr	On the campus of Andrews Univer	rsity in Berrien Springs	60.3%	n=315	
What was your employment/enrollment status one year after graduating from Andrews University?    Employed	At one (or more) of Andrews' off-campus location	ns in the United States ()	2.2%		
What was your employment/enrollment status one year after graduating from Andrews University?  Employed 69.1% n=317  Employed 69.1% 12.3%  Employed and Enrolled in further studies 12.3%  Not Employed and Enrolled in further studies 10.4%  How related was your employment (one year after graduation) to your most recent Andrews University degree?  Unrelated 18.5% n=243 3v=2.44 Somewhat Related 18.9% dev=0.73  Very Related 62.6%  How related were your further studies to your most recent Andrews University degree?  Unrelated 17.2% n=64 av=2.44 Somewhat Related 21.9% dev=0.77  Very Related 60.9%  Please select any additional degrees earned since you graduated from Andrews University.  Bachelor's 2.8% n=319  Master's 15.4% Specialist 4.7%	At one (or more) of Andrews'	international locations	34.9%		
Employed 69.1% n=317 Enrolled in further studies 12.3% Employed and Enrolled in further studies 8.2% Not Employed nor Enrolled in further studies 10.4%  How related was your employment (one year after graduation) to your most recent Andrews University degree?  Unrelated 18.5% n=243 av=2.44 Somewhat Related 18.9% dev=0.73 Very Related 62.6%  How related were your further studies to your most recent Andrews University degree?  Unrelated 77.2% n=64 av=2.44 Somewhat Related 21.9% dev=0.77 Very Related 60.9%  Please select any additional degrees earned since you graduated from Andrews University.  Bachelor's 2.8% n=319 Master's 15.4% Specialist 4.7%		Online (via the internet)	2.5%		
Enrolled in further studies 12.3%  Employed and Enrolled in further studies 8.2%  Not Employed nor Enrolled in further studies 10.4%  How related was your employment (one year after graduation) to your most recent Andrews University degree?  Unrelated 18.5% 1-243 au=2.44 Somewhat Related 62.6%  How related were your further studies to your most recent Andrews University degree?  Unrelated 18.5% au=2.44 au=2.44 Somewhat Related 17.2% 18.9% dev=0.79 Very Related 17.2% 18.9% dev=0.79 Very Related 17.2% 18.9% dev=0.77 Very Related 17.2% 18.9% dev=0.77 Very Related 18.5% 15.4% Specialist 18.5% 18.9% n=319 Master's 18.9% n=319	What was your employment/enrollment statu	s <u>one year after graduating</u> from A	andrews University?		
Employed and Enrolled in further studies 10.4%  How related was your employment (one year after graduation) to your most recent Andrews University degree?  Unrelated 18.5% 18.5% 18.9% 18.9% 18.9% 18.9% 18.9% 18.9% 18.9% 18.9% 18.9% 18.9% 18.9% 18.9% 18.9% 18.9% 18.9% 18.9% 18.9% 18.9% 18.9% 18.9% 18.9% 18.9% 18.9% 18.9% 18.9% 18.9% 18.9% 18.9% 18.9% 18.9% 18.9% 18.9% 18.9% 18.9% 18.9% 18.9% 18.9% 18.9% 18.9% 18.9% 18.9% 18.9% 18.9% 18.9% 18.9% 18.9% 18.9% 18.9% 18.9% 18.9% 18.9% 18.9% 18.9% 18.9% 18.9% 18.9% 18.9% 18.9% 18.9% 18.9% 18.9% 18.9% 18.9% 18.9% 18.9% 18.9% 18.9% 18.9% 18.9% 18.9% 18.9% 18.9% 18.9% 18.9% 18.9% 18.9% 18.9% 18.9% 18.9% 18.9% 18.9% 18.9% 18.9% 18.9% 18.9% 18.9% 18.9% 18.9% 18.9% 18.9% 18.9% 18.9% 18.9% 18.9% 18.9% 18.9% 18.9% 18.9% 18.9% 18.9% 18.9% 18.9% 18.9% 18.9% 18.9% 18.9% 18.9% 18.9% 18.9% 18.9% 18.9% 18.9% 18.9% 18.9% 18.9% 18.9% 18.9% 18.9% 18.9% 18.9% 18.9% 18.9% 18.9% 18.9% 18.9% 18.9% 18.9% 18.9% 18.9% 18.9% 18.9% 18.9% 18.9% 18.9% 18.9% 18.9% 18.9% 18.9% 18.9% 18.9% 18.9% 18.9% 18.9% 18.9% 18.9% 18.9% 18.9% 18.9% 18.9% 18.9% 18.9% 18.9% 18.9% 18.9% 18.9% 18.9% 18.9% 18.9% 18.9% 18.9% 18.9% 18.9% 18.9% 18.9% 18.9% 18.9% 18.9% 18.9% 18.9% 18.9% 18.9% 18.9% 18.9% 18.9% 18.9% 18.9% 18.9% 18.9% 18.9% 18.9% 18.9% 18.9% 18.9% 18.9% 18.9% 18.9% 18.9% 18.9% 18.9% 18.9% 18.9% 18.9% 18.9% 18.9% 18.9% 18.9% 18.9% 18.9% 18.9% 18.9% 18.9% 18.9% 18.9% 18.9% 18.9% 18.9% 18.9% 18.9% 18.9% 18.9% 18.9% 18.9% 18.9% 18.9% 18.9% 18.9% 18.9% 18.9% 18.9% 18.9% 18.9% 18.9% 18.9% 18.9% 18.9% 18.9% 18.9% 18.9% 18.9% 18.9% 18.9% 18.9% 18.9% 18.9% 18.9% 18.9% 18.9% 18.9% 18.9% 18.9% 18.9% 18.9% 18.9% 18.9% 18.9% 18.9% 18.9% 18.9% 18.9% 18.9% 18.9% 18.9% 18.9% 18.9% 18.9% 18.9% 18.9% 18.9% 18.9% 18.9% 18.9% 18.9% 18.9% 18.9% 18.9% 18.9% 18.9% 18.9% 18.9% 18.9% 18.9% 18.9% 18.9% 18.9% 18.9% 18.9% 18.9% 18.9% 18.9% 18.9% 18.9% 18.9% 18.9% 18.9% 18.9% 18.9% 18.9% 18.9% 18.9% 18.9% 18.9% 18.9% 18.9% 18.9% 18.9% 18.9% 18.9% 18.9% 18.9% 18.9% 18.9% 18.9% 18.9% 18.9% 18.9% 18.9% 18.9% 18.9% 18.9% 18.9% 18.9% 18		Employed	69.1%	n=317	
How related was your employment (one year after graduation) to your most recent Andrews University degree?  Unrelated 18.5% 18.243 av = 2.44 Somewhat Related 62.6%  How related were your further studies to your most recent Andrews University degree?  Unrelated 17.2% 18.9% dev = 0.79 Very Related 17.2% 18.9% dev = 0.79 Very Related 17.2% 18.9% dev = 0.77 Very Related 18.5% 18.9% av = 2.44 Somewhat Related 19.9% dev = 0.77 Very Related 19.9% dev = 0.77 Very Related 19.9% 19.9% 19.9% 19.9% 19.9% 19.9% 19.9% 19.9% 19.9% 19.9% 19.9% 19.9% 19.9% 19.9% 19.9% 19.9% 19.9% 19.9% 19.9% 19.9% 19.9% 19.9% 19.9% 19.9% 19.9% 19.9% 19.9% 19.9% 19.9% 19.9% 19.9% 19.9% 19.9% 19.9% 19.9% 19.9% 19.9% 19.9% 19.9% 19.9% 19.9% 19.9% 19.9% 19.9% 19.9% 19.9% 19.9% 19.9% 19.9% 19.9% 19.9% 19.9% 19.9% 19.9% 19.9% 19.9% 19.9% 19.9% 19.9% 19.9% 19.9% 19.9% 19.9% 19.9% 19.9% 19.9% 19.9% 19.9% 19.9% 19.9% 19.9% 19.9% 19.9% 19.9% 19.9% 19.9% 19.9% 19.9% 19.9% 19.9% 19.9% 19.9% 19.9% 19.9% 19.9% 19.9% 19.9% 19.9% 19.9% 19.9% 19.9% 19.9% 19.9% 19.9% 19.9% 19.9% 19.9% 19.9% 19.9% 19.9% 19.9% 19.9% 19.9% 19.9% 19.9% 19.9% 19.9% 19.9% 19.9% 19.9% 19.9% 19.9% 19.9% 19.9% 19.9% 19.9% 19.9% 19.9% 19.9% 19.9% 19.9% 19.9% 19.9% 19.9% 19.9% 19.9% 19.9% 19.9% 19.9% 19.9% 19.9% 19.9% 19.9% 19.9% 19.9% 19.9% 19.9% 19.9% 19.9% 19.9% 19.9% 19.9% 19.9% 19.9% 19.9% 19.9% 19.9% 19.9% 19.9% 19.9% 19.9% 19.9% 19.9% 19.9% 19.9% 19.9% 19.9% 19.9% 19.9% 19.9% 19.9% 19.9% 19.9% 19.9% 19.9% 19.9% 19.9% 19.9% 19.9% 19.9% 19.9% 19.9% 19.9% 19.9% 19.9% 19.9% 19.9% 19.9% 19.9% 19.9% 19.9% 19.9% 19.9% 19.9% 19.9% 19.9% 19.9% 19.9% 19.9% 19.9% 19.9% 19.9% 19.9% 19.9% 19.9% 19.9% 19.9% 19.9% 19.9% 19.9% 19.9% 19.9% 19.9% 19.9% 19.9% 19.9% 19.9% 19.9% 19.9% 19.9% 19.9% 19.9% 19.9% 19.9% 19.9%	Eni	rolled in further studies	12.3%		
How related was your employment (one year after graduation) to your most recent Andrews University degree?  Unrelated 18.5% 18.9% 2.2.44 Somewhat Related 62.6%  How related were your further studies to your most recent Andrews University degree?  Unrelated 17.2% n=64 av=2.44 Somewhat Related 21.9% dev=0.77 Very Related 60.9%  Please select any additional degrees earned since you graduated from Andrews University.  Bachelor's 2.8% n=319 Master's 15.4% Specialist 4.7%	Employed and En	olled in further studies	8.2%		
Unrelated 18.5% av.=2.44 Somewhat Related 18.9% dev.=0.79 Very Related 62.6%  How related were your further studies to your most recent Andrews University degree?  Unrelated 17.2% n=64 av.=2.44 Somewhat Related 21.9% dev.=0.77 Very Related 60.9%  Please select any additional degrees earned since you graduated from Andrews University.  Bachelor's 2.8% n=319 Master's 15.4% Specialist 4.7%	Not Employed nor En	olled in further studies	10.4%		
Av.=2.44 Somewhat Related 18.9% dev.=0.79 Very Related 62.6%  How related were your further studies to your most recent Andrews University degree?  Unrelated 17.2% n=64 av.=2.44 Somewhat Related 21.9% dev.=0.77 Very Related 60.9%  Please select any additional degrees earned since you graduated from Andrews University.  Bachelor's 2.8% n=319 Master's 15.4% Specialist 4.7%	How related was your employment (one year	after graduation) to your most red	cent Andrews University	y degree?	
How related were your further studies to your most recent Andrews University degree?  Unrelated 17.2% n=64 av.=2.44 Somewhat Related 21.9% dev.=0.77  Very Related 60.9%  Please select any additional degrees earned since you graduated from Andrews University.  Bachelor's 2.8% n=319  Master's 15.4%  Specialist 4.7%		Unrelated	18.5%		
How related were your further studies to your most recent Andrews University degree?  Unrelated 17.2% n=64 av.=2.44 Somewhat Related 21.9% dev.=0.77 Very Related 60.9%  Please select any additional degrees earned since you graduated from Andrews University.  Bachelor's 2.8% n=319  Master's 15.4% Specialist 4.7%		Somewhat Related	18.9%	dev.=0.79	
Unrelated 17.2% n=64 av.=2.44 Somewhat Related 21.9% dev.=0.77 Very Related 60.9%  Please select any additional degrees earned since you graduated from Andrews University.  Bachelor's 2.8% n=319  Master's 15.4% Specialist 4.7%		Very Related	62.6%		
Somewhat Related  Now Yery Rel	How related were your further studies to your	most recent Andrews University	degree?		
Please select any <u>additional</u> degrees earned since you graduated from Andrews University.  Bachelor's 2.8% n=319  Master's 15.4%  Specialist 4.7%		Unrelated	17.2%	n=64 av =2 44	
Please select any <u>additional</u> degrees earned since you graduated from Andrews University.  Bachelor's 2.8% n=319  Master's 15.4%  Specialist 4.7%		Somewhat Related	21.9%		
Bachelor's 2.8% n=319  Master's 15.4%  Specialist 4.7%		Very Related	60.9%		
Master's	Please select any <u>additional</u> degrees earned	since you graduated from Andrew	s University.		
Specialist 4.7%		Bachelor's 🗍	2.8%	n=319	
		Master's	15.4%		
Doctoral  4.1%		Specialist	4.7%		
		Doctoral	4.1%		

n=315
n=315
n=260
av.=2.5 dev.=0.72
ost recent
n=35
n=252
n=263
n=310 av=4.31 md=4 dev=0.81 ab.=5




n=316

av.=4.03 dev.=0.88



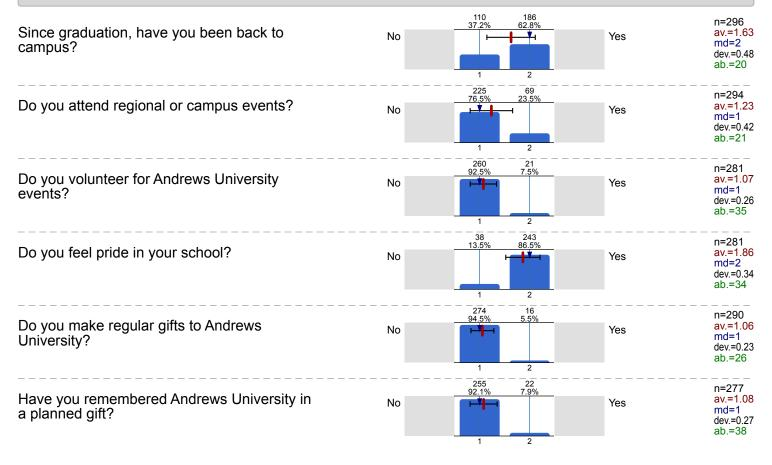
### **Overall Impressions**

How would you advise prospective students who are considering attending Andrews?



# Alumni Connections, part 1

Please answer the following questions to help us to understand your current involvement with Andrews University.



#### Alumni Connections, part 2 The Alumni Office would like your input on the value of the following items for keeping connected. n=282 Apps av.=3.3 Not Valuable Very Valuable md=3dev.=1.37 ab.=29 n=285 26.3% 10.9% **Postcards** av.=2.92 Not Valuable Very Valuable md=3dev.=1.28 ab.=25 59 20.5% 59 20.5% 28 107 n=288 av.=3.44 md=4 Focus Magazine Not Valuable Very Valuable dev.=1.26 ab.=24 32 11.6% 28 10.1% n=277 25.6% 31.4% Regional Events av.=3.41 Not Valuable Very Valuable md=4dev.=1.25 ab.=32 80 28.1% n=285 18.2% 40.7% Social Networking av.=3.89 Not Valuable Very Valuable md=4 dev.=1.21 ab.=25 87 30.2% n=288 Career Networking av.=4.03 Not Valuable Very Valuable md=4 dev.=1.16 ab.=23 n=290 **Electronic Newsletters** av.=3.68 Not Valuable Very Valuable md=4 dev.=1.23 ab.=21 25 96 n=274 Campus Programming av.=3.22 Not Valuable Very Valuable md=3 dev.=1.22 ab.=36 29 10.1% n=287 24.4% 30.3% Online Alumni Community av.=3.54 Not Valuable Very Valuable md=4 dev.=1.25 ab.=24 **Demographics** What is your gender? n=314 Female 55.1% Male 43% Choose not to disclose 1.9%

What is your age?			
20 to 25	I	0.6%	n=315
26 to 29		35.6%	
30 to 39		37.1%	
40 to 49		13%	
50 to 59		8.3%	
60 or over	0	3.2%	
Choose not to disclose	0	2.2%	
What racial or ethnic group do you most closely identify with	 n?		
American Indian or Alaska Native		0%	n=313
Asian		10.2%	
Black or African American		33.2%	
Caucasian or White		28.1%	
Hispanic or Latino		9.3%	
Native Hawaiian or other Pacific Islander	I	1%	
Two or more ethnic/racial groups		10.5%	
Choose not to disclose		7.7%	
What was your denominational/religious affiliation and involstudent?	vement when you were an And	rews University	
Active Seventh-day Adventist		75.6%	n=316
Inactive Seventh-day Adventist	0	3.2%	
Active member of another denomination or religion		11.4%	
Inactive member of another denomination or religion		4.4%	
Not a member of any denomination or religion	0	2.5%	
Choose not to disclose	0	2.8%	
What is your current denomination / religious affiliation?			
Active Seventh-day Adventist		66%	n=315
Inactive Seventh-day Adventist		10.2%	
Active member of another denomination or religion		10.8%	
Inactive member of another denomination or religion		4.8%	
Not a member of any denomination or religion		4.1%	
Choose not to disclose		4.1%	

# Profile

Compilation:

Alumni Survey 2018

Values used in the profile line: Mean

I can understand the academic and scholarly Strongly Strongly Agree n=310 av.=4.31 md=4.00 dev.=0.81 writings in my field Disagree I can apply my knowledge and skills in real world Strongly Strongly Agree n=312 av.=4.34 md=4.00dev.=0.78 Disagree situations I can handle unique and complex problems in my Strongly Strongly Agree n=311 av.=4.20 md=4.00dev.=0.80 field Disagree I am able to conduct research as a means to Strongly Strongly Agree n=297 av = 4.00md = 4.00dev.=0.90 address professional challenges Disagree I can communicate effectively within my field Strongly Strongly Agree n=312 av.=4.33 md=4.00dev.=0.75 Disagree I can work with others to promote positive change Strongly Strongly Agree n=309 md=5.00 dev.=0.73 av.=4.40 Disagree I am equipped to further develop my relationship Strongly Strongly Agree n=297 av = 4.16md = 4.00dev.=0.93 with Jesus Christ Disagree Strongly I can positively address complex issues related to Strongly Agree n=303 av = 3.96md=4.00dev = 0.94Disagree Overall, I was well prepared for employment or Strongly Strongly Agree n=311 md=4.00dev.=0.94 advanced study in my field Disagree av.=4.04 I am committed to following God's will for my life Stronaly Strongly Agree n = 306av = 4.50md=5.00dev = 0.80Disagree When possible, I share the Christian message, as Strongly Strongly Agree Disagree n=304 av.=4.01 md = 4.00dev.=1.03 found in Scripture, with others I practice a balanced lifestyle that promotes health Strongly Strongly Agree n=314 av.=4.03 md=4.00dev.=0.86 Disagree I am regularly involved in service activities (locally, Strongly Strongly Agree n=307 av.=3.88 md=4.00dev.=1.09 Disagree nationally, or internationally) I serve in leadership roles at work, church, or in the Strongly Strongly Agree n=306 av.=3.97 md=4.00dev.=1.12 Disagree community Since graduation, have you been back to campus? No Yes n=296 av = 1.63md=2.00dev.=0.48 Do you attend regional or campus events? Yes No n=294 av = 1.23md=1.00 dev.=0.42 Do you volunteer for Andrews University events? No Yes n=281 av.=1.07 md=1.00 dev.=0.26 Do you feel pride in your school? No Yes n=281 av.=1.86 md=2.00 dev.=0.34 Do you make regular gifts to Andrews University? No Yes n=290 av = 1.06md=1.00dev = 0.23Have you remembered Andrews University in a No Yes n=277 av.=1.08 md=1.00 dev = 0.27planned gift? Very Valuable Not Valuable Apps n=282 av = 3.30md=3.00dev = 1.37Postcards Not Valuable Very Valuable n=285 md=3.00av.=2.92 dev.=1.28 Focus Magazine Not Valuable Very Valuable

dev.=1.26

n=288

av.=3.44

md=4.00

Regional Events	Not Valuable	-	Very Valuable	n=277	av.=3.41	md=4.00	dev.=1.25
Social Networking	Not Valuable	<del>                                     </del>	Very Valuable	n=285	av.=3.89	md=4.00	dev.=1.21
Career Networking	Not Valuable	<del>     </del>	Very Valuable	n=288	av.=4.03	md=4.00	dev.=1.16
Electronic Newsletters	Not Valuable	++	Very Valuable	n=290	av.=3.68	md=4.00	dev.=1.23
Campus Programming	Not Valuable	<del> </del>	Very Valuable	n=274	av.=3.22	md=3.00	dev.=1.22
Online Alumni Community	Not Valuable	<u> </u>	Very Valuable	n=287	av.=3.54	md=4.00	dev.=1.25