Alumni Survey 2020 No. of responses = 193



Overall indicators

Global Index

1 2 3 4 5

av.=3.5 dev.=0.99

3 4 5

av.=4.24 dev.=0.81

2. Andrews Experience

To what extent do you agree with the following statements (for your most recent Andrews degree):

As a result of my Andrews experience, . . .

3. Current Experience

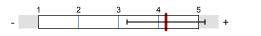
Please rate the following statements about your current practice.

5. Alumni Connections, part 1

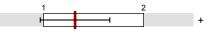
Please answer the following questions to help us to understand your current involvement with Andrews University.

6. Alumni Connections, part 2

The Alumni Office would like your input on the value of the following items for keeping connected.



av.=4.18 dev.=0.97



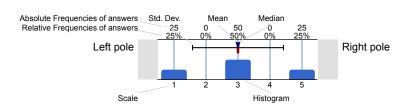
av.=1.31 dev.=0.35



av.=3.31 dev.=1.29

Legend

Question text




n=No. of responses av.=Mean md=Median dev.=Std. Dev. ab.=Abstention

n=190

1. Employment and Education

1.1) What is the highest and most recent degree you received from Andrews University?




What year did you graduate with your most recent degre	e from Andrews University?		
2008	I	0.5%	n=189
2010	I	0.5%	
2011		1.1%	
2012	0	1.6%	
2013	0	4.2%	
2014		36%	
2015		41.3%	
2016		5.3%	
2017	0	4.2%	
2018		1.1%	
2019	0	2.1%	
2020	I	0.5%	
Other	0	1.6%	
^{1.10)} Where did you complete the majority (50% or more) of you	our Andrews' courses?	. — — — — — — — —	
On the campus of Andrews University in Berrien Springs		77.9%	n=190
At one (or more) of Andrews' off-campus locations in the United States	Ω	4.2%	
At one (or more) of Andrews' international locations		15.3%	
Online (via the internet)	0	2.6%	
".11) What was your employment/enrollment status <u>one year a</u>	after graduating from Andrews	University?	
Employed		75.8%	n=190
Enrolled in further studies		8.4%	
Employed and Enrolled in further studies	\bigcap	4.7%	
Not Employed nor Enrolled in further studies	_	11.1%	
How related was your employment (one year after gradu degree?	ation) to your most recent And	rews University	. – – – –
Unrelated		11.8%	n=152 av.=2.55
Somewhat Related		21.7%	dev.=0.7
Very Related		66.4%	
1.13) How related were your further studies to your most recer	nt Andrews University degree?		
Unrelated	0	4%	n=25 av =2 72
Somewhat Related		20%	av.=2.72 dev.=0.54
Very Related		76%	

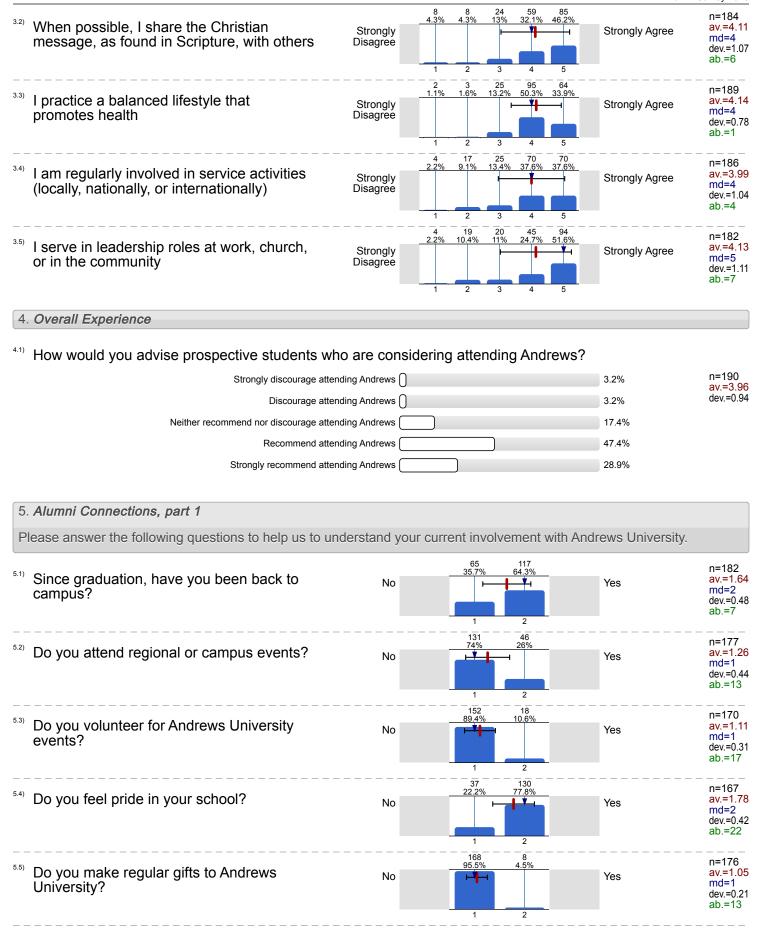
Please select any <u>additional</u> degrees earned since you graduated from Andre	ws University.	
Bachelor's	4.7%	n=193
Master's	11.9%	
Specialist ()	1.6%	
Doctoral	9.3%	
Employed	82.5%	n=189
Enrolled in further studies	3.2%	
Employed and Enrolled in further studies	7.9%	
Not Employed nor Enrolled in further studies	6.3%	
	 ity degree?	
Unrelated	11.8%	n=170 av.=2.55
Somewhat Related Somewhat Related	21.2%	dev.=0.7
Very Related	67.1%	
No jobs were available in my field I wanted/needed better pay or benefits I was no longer satisfied with my field I became interested in another field Other	25% 5% 0% 30% 40%	n=20
Are you employed by a Seventh-day Adventist organization?		
No (50.3%	n=167
Yes	49.7%	
What is your <u>current</u> annual income (in U.S. dollars)?		
************************************	22.4%	n=170
\$30,000 to <\$40,000	9.4%	
\$40,000 to <\$60,000	33.5%	
\$60,000 to <\$80,000	20%	
\$80,000 to <\$100,000	7.1%	
\$100,000 to <\$150,000 ①	2.4%	
\$150,000 to <\$150,000 () \$150,000 and above ∩	2.4%	
Choose not to disclose ☐	2.9%	
Choose not to disclose U	2.070	

2. Andrews Experience

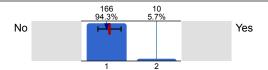
To what extent do you agree with the following statements (for your most recent Andrews degree):

As a result of my Andrews experience, . . .





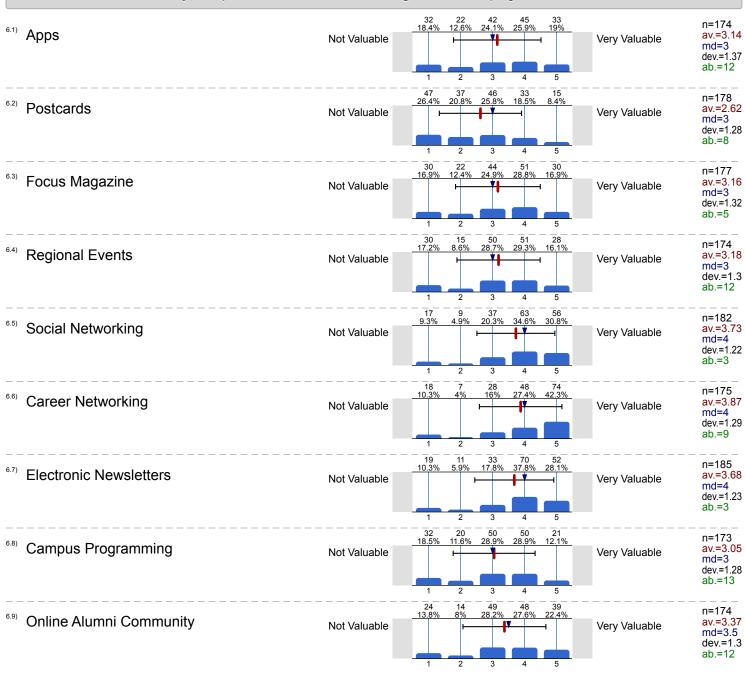
Have you remembered Andrews University in a planned gift?



n=176 av.=1.06 md=1 dev.=0.23 ab.=14

6. Alumni Connections, part 2

The Alumni Office would like your input on the value of the following items for keeping connected.



7. Demographics

7.1) What is your gender?

Female 48.1%

Male 48.7%

Choose not to disclose 3.2%

n=189

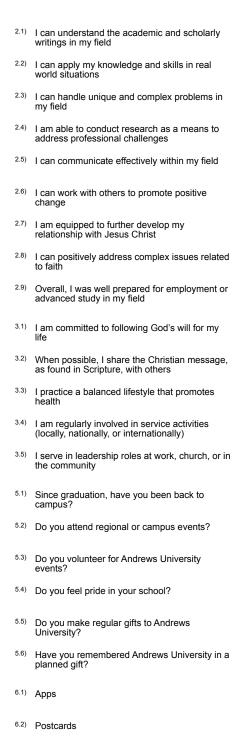
Λlı	ımni	Q.	rvev	21	าว

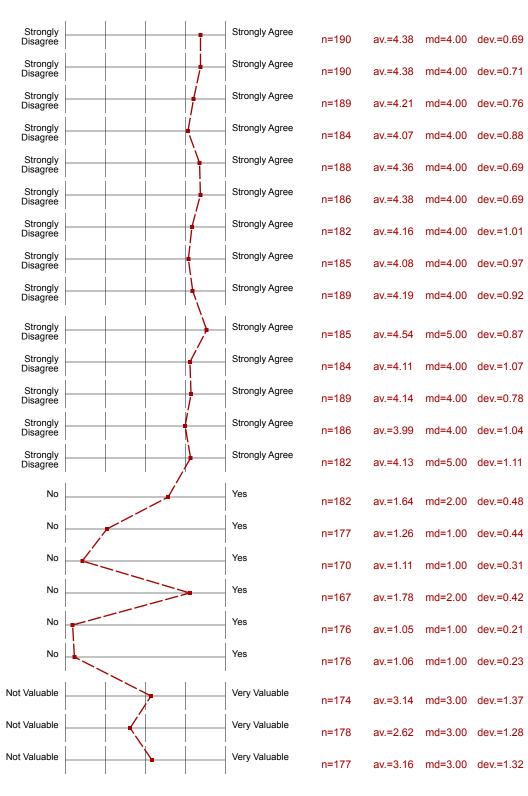
7.2) What is your age?			
20 to 25		2.1% n=18	39
26 to 29		31.7%	
30 to 39		30.7%	
40 to 49		14.3%	
50 to 59		9.5%	
60 or over		9%	
Choose not to disclose	0	2.6%	
7.3) What racial or ethnic group do you most closely identify	 with?		
American Indian or Alaska Native		0% n=18	38
Asian		8.5%	
Black or African American		25.5%	
Caucasian or White		34.6%	
Hispanic or Latino		14.4%	
		0%	
Native Hawaiian or other Pacific Islander			
Native Hawaiian or other Pacific Islander Two or more ethnic/racial groups	_	6.4%	
Two or more ethnic/racial groups		6.4%	
Two or more ethnic/racial groups Choose not to disclose 7.4) What was your denominational/religious affiliation and in	volvement when you were an	6.4%	39
Two or more ethnic/racial groups Choose not to disclose 7.4) What was your denominational/religious affiliation and in student?	volvement when you were an	6.4% 10.6% Andrews University	39
Two or more ethnic/racial groups Choose not to disclose 7.4) What was your denominational/religious affiliation and in student? Active Seventh-day Adventist	volvement when you were an	6.4% 10.6% Andrews University 83.6% n=18	 39
Two or more ethnic/racial groups Choose not to disclose 7.4) What was your denominational/religious affiliation and in student? Active Seventh-day Adventist Inactive Seventh-day Adventist	volvement when you were an	6.4% 10.6% Andrews University 83.6% n=18	 39
Two or more ethnic/racial groups Choose not to disclose 7.4) What was your denominational/religious affiliation and in student? Active Seventh-day Adventist Inactive Seventh-day Adventist Active member of another denomination or religion	volvement when you were an	6.4% 10.6% Andrews University 83.6% n=18 5.3% 6.3%	39
Two or more ethnic/racial groups Choose not to disclose 7.4) What was your denominational/religious affiliation and in student? Active Seventh-day Adventist Inactive Seventh-day Adventist Active member of another denomination or religion Inactive member of another denomination or religion	volvement when you were an a	6.4% 10.6% Andrews University 83.6% 5.3% 6.3% 1.6%	 39
Two or more ethnic/racial groups Choose not to disclose 7.4) What was your denominational/religious affiliation and in student? Active Seventh-day Adventist Inactive Seventh-day Adventist Active member of another denomination or religion Inactive member of another denomination or religion Not a member of any denomination or religion	volvement when you were an a	6.4% 10.6% Andrews University 83.6% 5.3% 6.3% 1.6% 2.1%	39
7.4) What was your denominational/religious affiliation and in student? Active Seventh-day Adventist Inactive Seventh-day Adventist Active member of another denomination or religion Inactive member of any denomination or religion Not a member of any denomination or religion Choose not to disclose	volvement when you were an a	6.4% 10.6% Andrews University 83.6% 5.3% 6.3% 1.6% 2.1%	
Two or more ethnic/racial groups Choose not to disclose 7.4) What was your denominational/religious affiliation and in student? Active Seventh-day Adventist Inactive Seventh-day Adventist Active member of another denomination or religion Inactive member of another denomination or religion Not a member of any denomination or religion Choose not to disclose	volvement when you were an A	6.4% 10.6% Andrews University 83.6% 5.3% 6.3% 1.6% 2.1% 1.1%	
Two or more ethnic/racial groups Choose not to disclose 7.4) What was your denominational/religious affiliation and in student? Active Seventh-day Adventist Inactive Seventh-day Adventist Active member of another denomination or religion Inactive member of another denomination or religion Not a member of any denomination or religion Choose not to disclose 7.5) What is your current denomination / religious affiliation? Active Seventh-day Adventist	volvement when you were an A	6.4% 10.6% Andrews University 83.6% 5.3% 6.3% 1.6% 2.1% 1.1%	
Two or more ethnic/racial groups Choose not to disclose 7.4) What was your denominational/religious affiliation and in student? Active Seventh-day Adventist Inactive Seventh-day Adventist Active member of another denomination or religion Inactive member of any denomination or religion Choose not to disclose 7.5) What is your current denomination / religious affiliation? Active Seventh-day Adventist Inactive Seventh-day Adventist	volvement when you were an A	6.4% 10.6% Andrews University 83.6% 5.3% 6.3% 1.6% 2.1% 1.1% 73.9% n=18	
Two or more ethnic/racial groups Choose not to disclose 7.4) What was your denominational/religious affiliation and in student? Active Seventh-day Adventist Inactive Seventh-day Adventist Active member of another denomination or religion Inactive member of any denomination or religion Not a member of any denomination or religion Choose not to disclose 7.5) What is your current denomination / religious affiliation? Active Seventh-day Adventist Inactive Seventh-day Adventist Inactive Seventh-day Adventist Active member of another denomination or religion	volvement when you were an A	6.4% 10.6% Andrews University 83.6% 5.3% 6.3% 1.6% 2.1% 1.1% 73.9% n=18	

Profile

Compilation: Alumni Survey 2020

Values used in the profile line: Mean





6.3) Focus Magazine

